

#### Review Time



Look and guess.


Is she \_\_\_\_\_?







# Lead-in Trace and draw.



## New Expressions



Read and learn.







wash my hands



open the door



close the window

#### **Practice**



Look and choose.









open the door

wash my hands

take a picture

open the window

close the door

wash my head

draw a picture

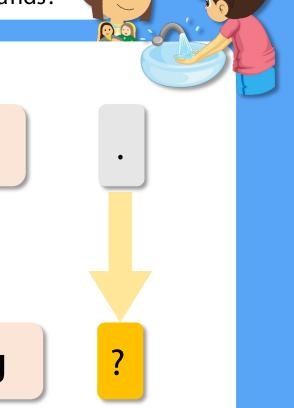
close the window

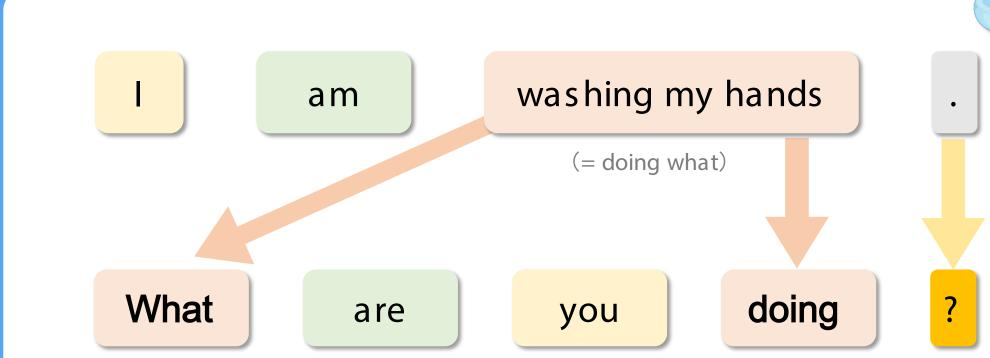


### Present the Grammar



- What are you doing?
- I am washing my hands.



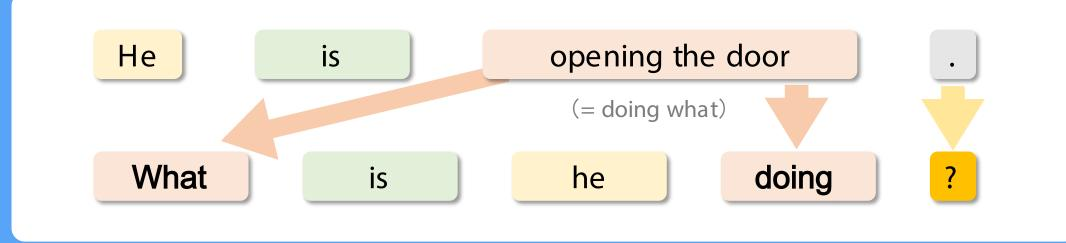


#### Present the Grammar



- What is he doing?
- He is opening the door.





#### More examples:

What is she doing?
What are they doing?

# Practice the Grammar



Look and say.

is

are

1. What \_\_\_ she doing?

4. What \_\_\_\_ Annie doing?

2. What \_\_\_ he doing?

5. What \_\_\_ Lucy and dad doing?

3. What \_\_\_ Sam doing?

6. What \_\_\_ they doing?

#### Practice the Grammar



#### Look and say.







- What is she doing?
- S he is \_\_\_\_\_ a kite. (fly)

- What is \_\_\_\_ doing?
- He \_\_\_\_\_. (cook)

- What \_\_\_ \_\_\_?
- \_\_\_\_\_. (sing)

# Practice the Grammar



Read and write.

Example 1: She is cleaning the room.

Example 2: She is cleaning the room.



What is she doing?



Is she cleaning the room?

1. She is drawing a picture.

**!**s

2. He is opening the door.

What \_\_\_\_\_ ?

3. They are closing the window.

What \_\_\_\_\_ ?



# Practice the Grammar Look and say.



What doing opening isn't closing



Sam: Is she \_\_\_\_\_ the window?

Alice: No, she \_\_\_\_.

**Sam:** \_\_\_\_\_?

Alice: She is \_\_\_\_\_ the window.



#### **Lesson Conclusion**

#### Today, we learned:

#### 1. New Expressions

draw a picture, wash my hands, open the door, close the window

#### 2. Wh-Questions: What... doing? and its answers

- What are you doing?
- I am washing my hands.

- What is he doing?
- He's opening the door.

