

Look and write.

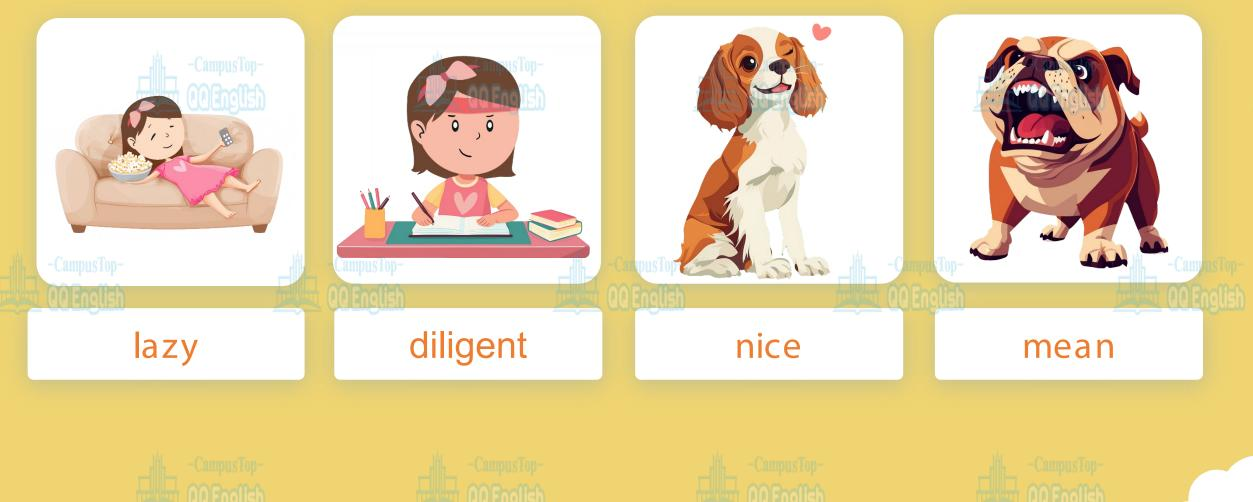
2

Read and learn.

Compusing Vocabulary







Find the four words we learned, then match

Practice CampusTop

them with the pictures.

٥ _ ٥

CampusTop-



Circle and match. -Campustor-










Present the Grammar

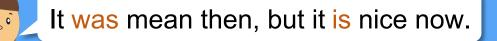


Look and read.

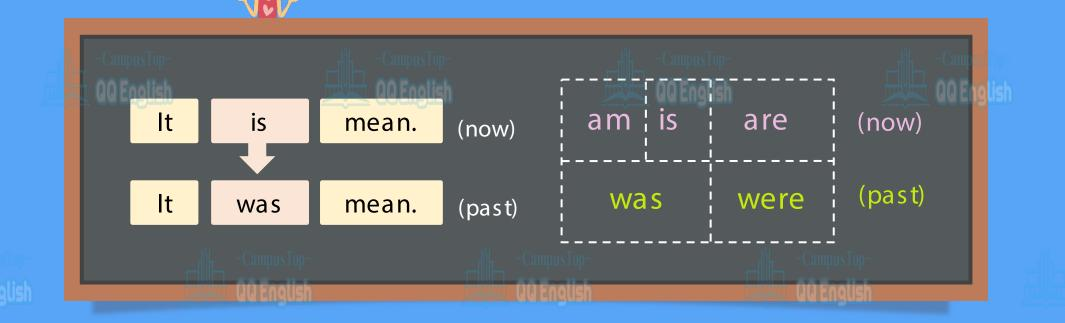


Present the Grammar

QQ English



Present simple questions



More examples:

(1)

I was short then, but I am tall now.

2 He was short then, but he is tall now.

QQ English

③ We were short then, but we **are** tall now.

QQ English

Present the Grammar







tall (not short)



short



young

old (not young)





strong (not weak) weak



Antonyms


thin



fat (not thin)

Practice the Grammar





1. He _____ strong then.



2. She _____ happy then.





3. It dirty then.



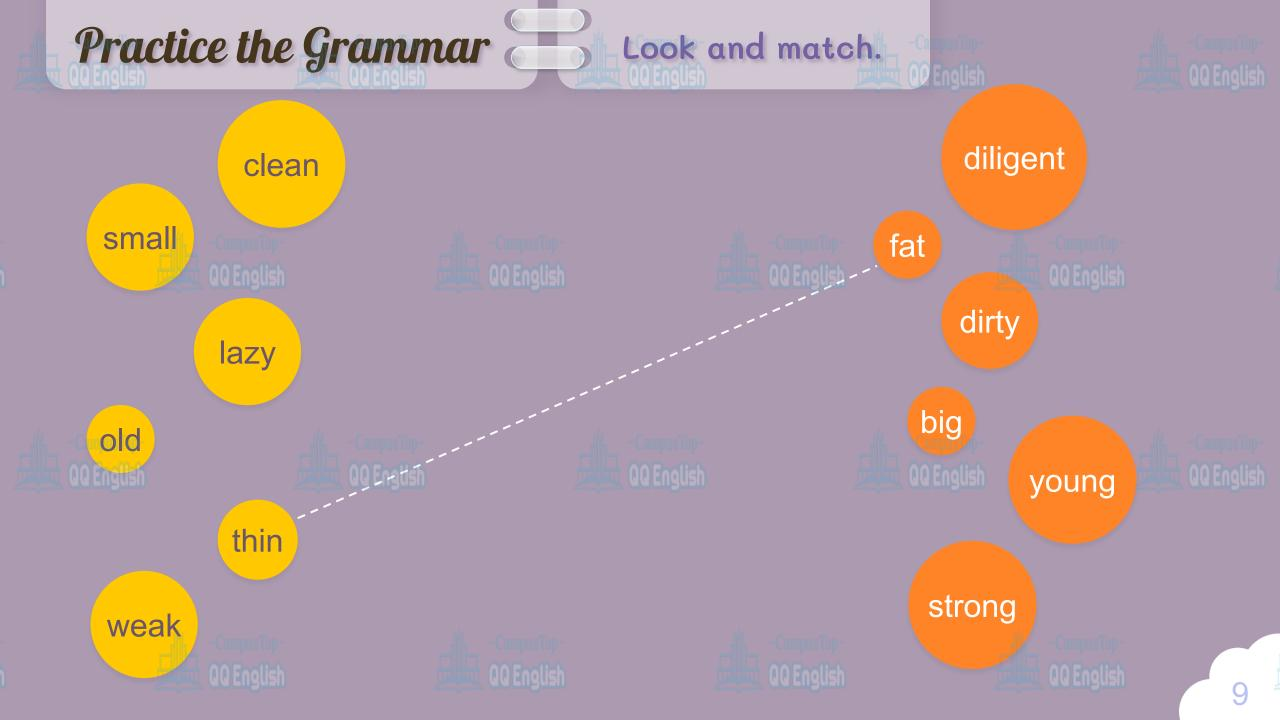
Look and say.



4. They

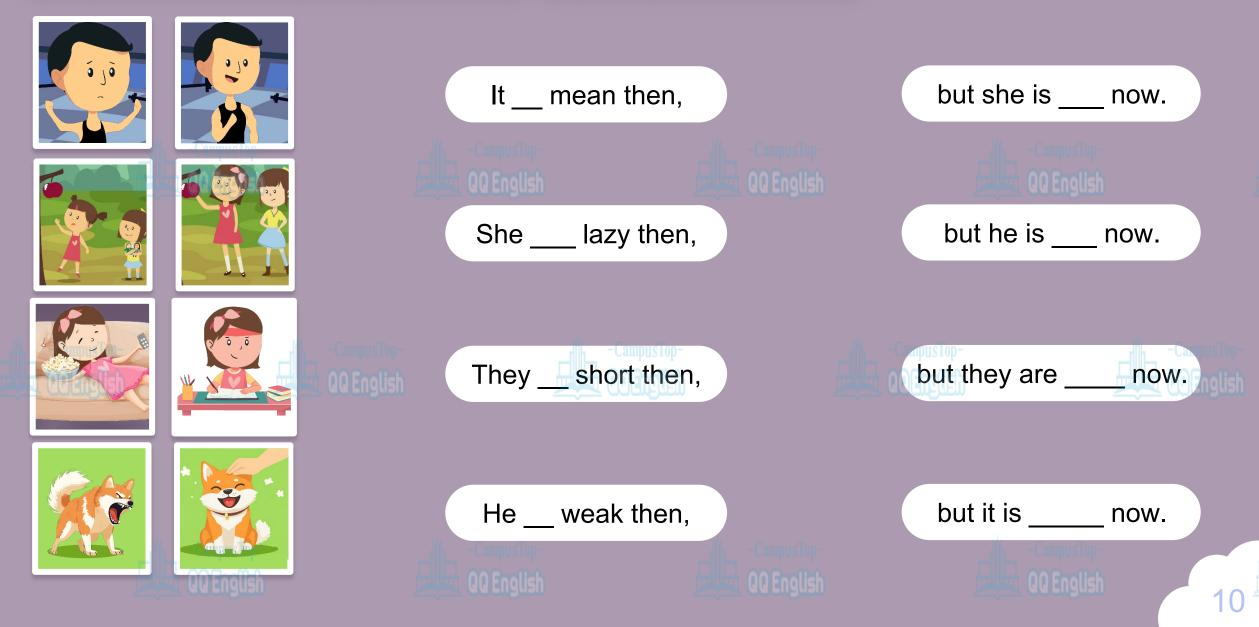
little then.





Practice the Grammar





Fill and match.

Produce the Grammar



•-•



Role-play the dialogue.

We/You/They were...then, but we/you/they are...now.

He/She/It was...then, but he/she/it is...now.

00

I was... then, but I am...now.









Today, we learned :

1. New Vocabulary

lazy, diligent, nice, mean

2. Simple Past Tense: Was/ Were

I/He/She/It was... You/We/They were...



3. Antonyms

young – old, short – tall, weak – strong, thin – fat, noisy – quiet, lazy – diligent





